





Help Me Grow New York State Lunch & Learn



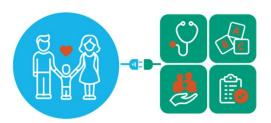
Featuring Help Me Grow NYS Affiliate Communities

Long Island | Onondaga | Finger Lakes | Western NY

A better future starts with Help Me Grow

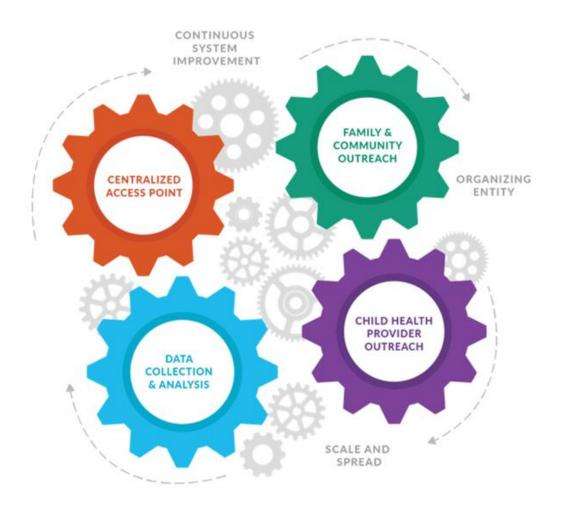
We believe that all children should be able to grow, develop, and thrive to reach their full potential.

A network of community resources works like a power grid. When the grid functions well, families can plug in to an organized flow of resources and easily access the ones they need.





ciencies defined

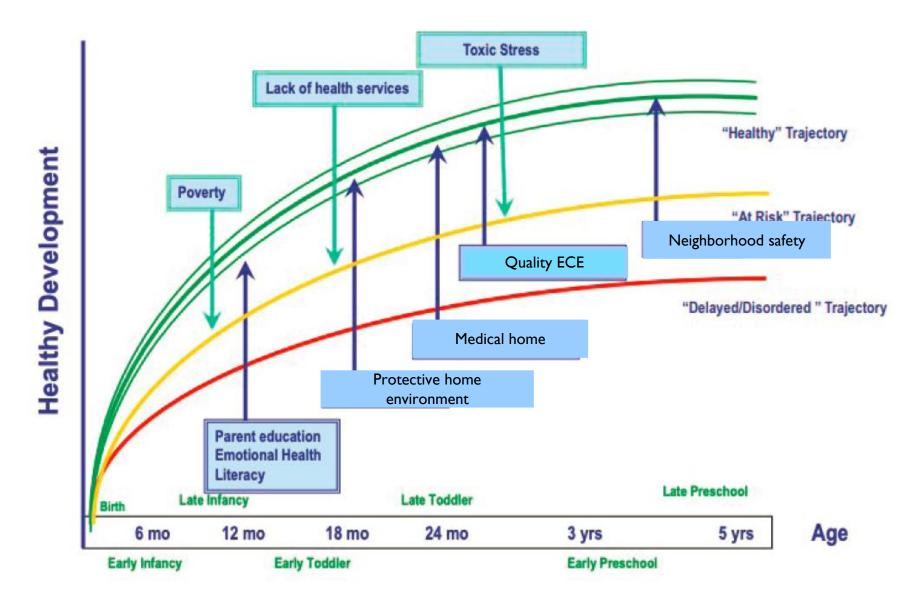


Help Me Grow is a system model that works to promote cross-sector collaboration in order to build efficient and effective early childhood systems that mitigate the impact of adversity and support protective factors among families, so that all children can grow, develop, and thrive to their full potential.

Help Me Grow is not a stand-alone program, but rather a system model that utilizes and builds on things already in place in order to develop and enhance a comprehensive approach to early childhood system building in any given community.

3

Graphic Concept Adapted from Neal Halfon, UCLA Center for Healthier Children, Families, and Communities





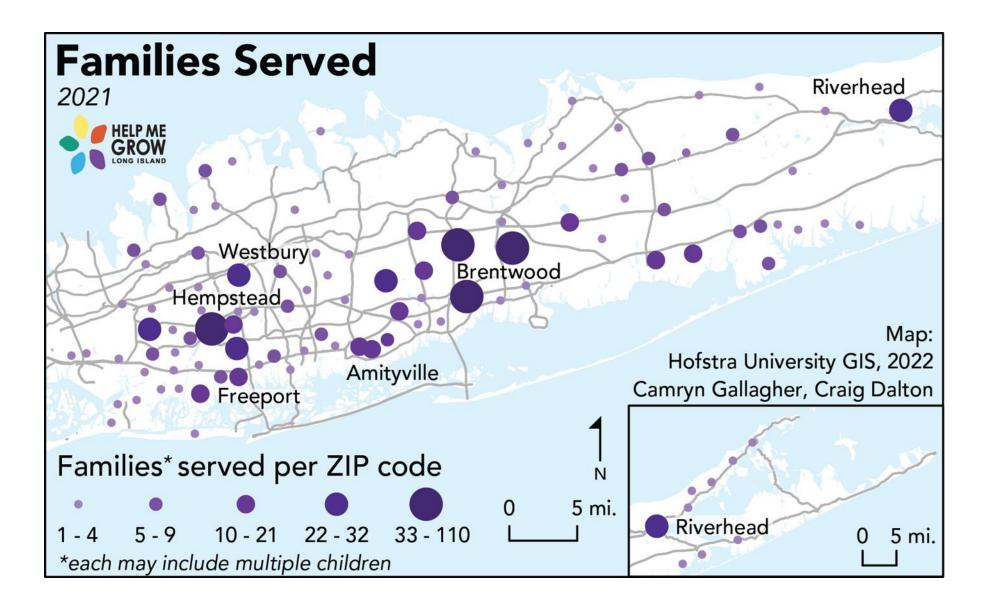
Parents!

5 protective factors to support healthy children that are ready to learn

About Help Me Grow Long Island

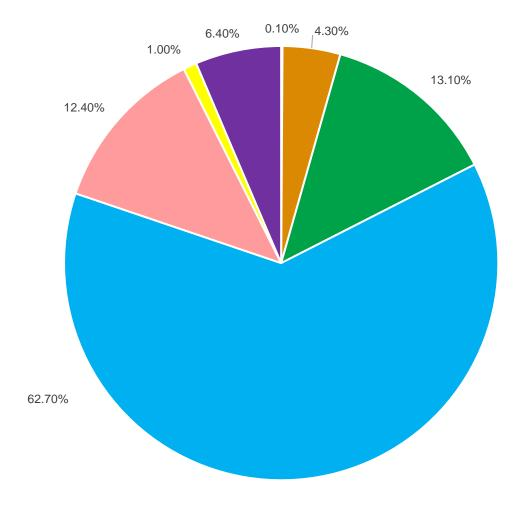
- Full implementation status from National
- Centralized Access Point serves approximately 1000 kids under 5/year
- 80% connection rate with 85% retention rate
- ½ of referrals come from health sector for helping families access developmental supports
- 3/4 of all children served through Centralized access point are under 3 years old
- 35+ childcare, homevisiting, and PreK screening partners across Long Island
- COVID19 saw turn towards assisting families with basic needs
 –continued through 2022



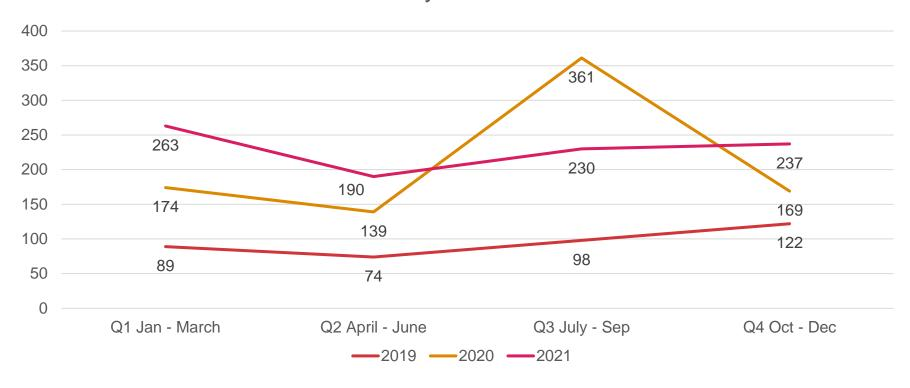


Race/Ethnicity of Children Served

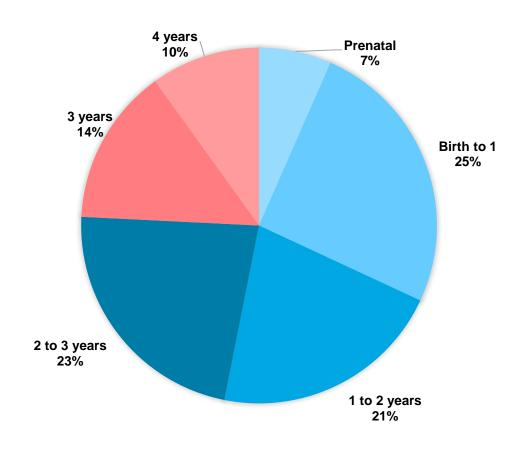
- Native American/ Alaska Native
- Asian
- Black/ African American
- Hispanic/Latino
- Caucasian
- Multiracial
- Unknown



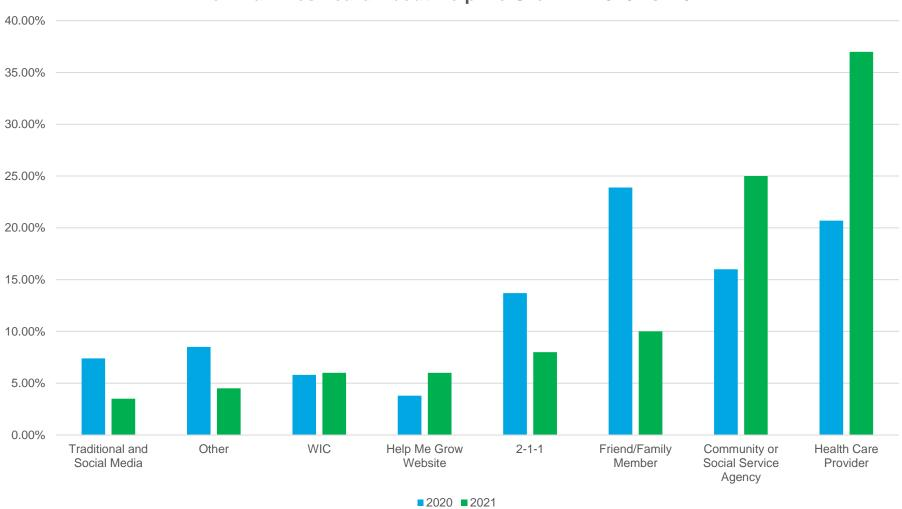
Families Served by Centralized Access Point: 2019 - 2021, by Quarter



CHILDREN SERVED BY CENTRALIZED ACCESS POINT BY AGE GROUP 2021



How Families heard About Help Me Grow LI: 2020 vs. 2021



in summary...

- Help Me Grow is a evidence based model that communities can leverage to support young children and their families
- Builds on existing resources!
- Help Me Grow Long Island is excited to bring partners together across the Island to:
 - Strengthen Families
 - Promote child development
 - Build a system that is accessible and equitable for all









Thank you!

Liz Isakson, MD, FAAP Executive Director, Docs for Tots

liz@docsfortots.org



About Help Me Grow Onondaga







HMG and Early Childhood System Building

- HMG is a cornerstone initiative of the early childhood system building in Onondaga County
- County leadership has been at the table from the start and is a true partner in the work
- HMG is part of the County Executive's anti-poverty platform

Growth in County Funding for HMG



County Funding for Help Me Grow



HMG's Value to Onondaga County

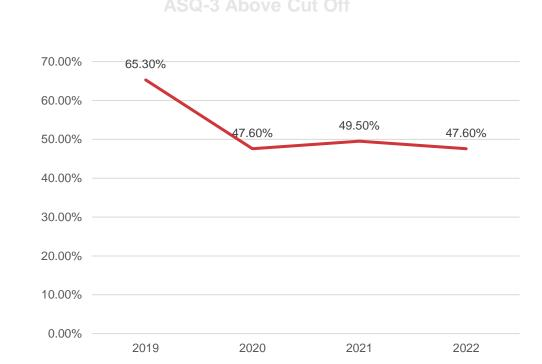


- Helping families navigate the fragmented system
 - Call Line 2-1-1/HMG
- Helping to meet basic needs
 - Advancing a rapid response to those basic needs – vital during the pandemic but that type of response has continued
- Assisting parents & providers with understanding developmental milestones and developmental screening
- ❖ In a system with limited data, HMG is critical to our efforts in Onondaga County to have data to guide system-level discussions



What Does HMG Data Mean for Onondaga County?

- Onondaga County is supporting efforts to expand developmental screening.
- ❖HMG provides us with the opportunity to collect meaningful population data and to trend the data over time at the same time bringing parents into the process.
- The more data we have, the more reliable our conclusions about school readiness levels.





"This challenge empowers parents to proactively monitor their children's development and ensure they're reaching key developmental milestones."

"Onondaga County is invested in this challenge because we want to support all parents in being their children's first and best teachers."

County Executive Ryan McMahon in his 2022 State of the County



SCREENING CHALLENGE

Calling all Onondaga County families with young children (birth through age five)! Complete both a developmental (ASQ®-3) and a social-emotional (ASQ®:SE-2) screen* at the link provided below by Saturday, April 30 and you could win \$250!




*Complete both screenings for a chance to win oneof-two \$250 gift cards. Families with multiple children under the age of five are encouraged to screen each child, but each family will receive only one raffle entry.

ABOUT DEVELOPMENTAL SCREENING

- Developmental screening provides critical information on how children are doing as they grow and plays an important role in early detection and linkage to appropriate services and supports for children who may be experiencing delays or challenges.
- Help Me Grow Onondaga utilizes the Ages and Stages Questionnaires* (ASQ®-3 and ASQ®:SE-2), a set of free questionnaires that parents complete online in 10-15 minutes.
- Each child's results are shared with their families. If a child is not meeting expected milestones, Help Me Grow Onondaga will support his or her family in accessing the range of resources and supports available to support optimal development.







Thank you!

Summer Merrick
Program Director, Help Me Grow Onondaga
smerrick@hmgonondaga.org





Get Ready to GROW

Free comprehensive screening, referral, and follow-up so each child is developmentally on track and healthy







A COMMUNITY INITIATIVE MANAGED BY CHILDREN'S INSTITUTE

www.childrensinstitute.net | f f in 6











Get Ready to GROW is enabled by contributions from community partners, including direct screening partners, funders, subject matter experts, and suppliers

SERVICES



Early Childhood Education Quality Council

COMPREHENSIVE DEVELOPMENTAL CHECKS WITH SUPPORT FOR REFERRAL AND FOLLOW UP SERVICES

- Children ages 12- 60-month throughout the Finger Lakes region
- Free screenings and support at no cost for families
- Areas checked by professionals using leading edge tools:
 - Vision
 - Hearing
 - Speech
 - Dental
- Social & emotional competence
- Cognitive functioning
- Physical development
- Social determinants of health/education
- 50% of children have at least one potential need identified
- Social Determinants of Health/Education -- newest screening
- Referrals for follow up checks and services help ensure each child is ready to learn





COMMUNITY INVOLVEMENT


- Convening of pediatric/family medicine leaders in the community for screening, follow up, and innovation
- Systems integration Monthly meetings with community members across disciplines – common standards and shared language, problem solving, innovation, strategic planning
- Thorough and comprehensive screening within a variety of settings to raise quality of care across the community
- Insurance reimbursement Tier I CBO Value Based Payments
- Mobile screening unit Flexibility for focus populations to remove access barriers such as transportation or childcare to ensure screening
- Community awareness plan



SHARING INFORMATION

nurrenting kins' reacher development	I HAD MY GROW CHECK TODAY! I's name: Date:					
DEVELOPMENTAL CHECK	ON TRACK	FOLLOW-UP	REFER			
vision J						
Hearing The						
DENTAL						
SPEECH &						
MOVEMENT 450						
Height & ** Weight **						
THINKING & REASONING SOCIAL & EMOTIONAL	Please complete these screenings in the Family Portal. Contact us at (585) 295-1008 if you are not yet connected to the portal.					
GROV	Check provid	led by:				
	Comments:					
or more information about yo Visit the Family Portal						
Email: support@getreadytogra Phone: (585) 295-1008		www.GetRea	iay loukuw.org			

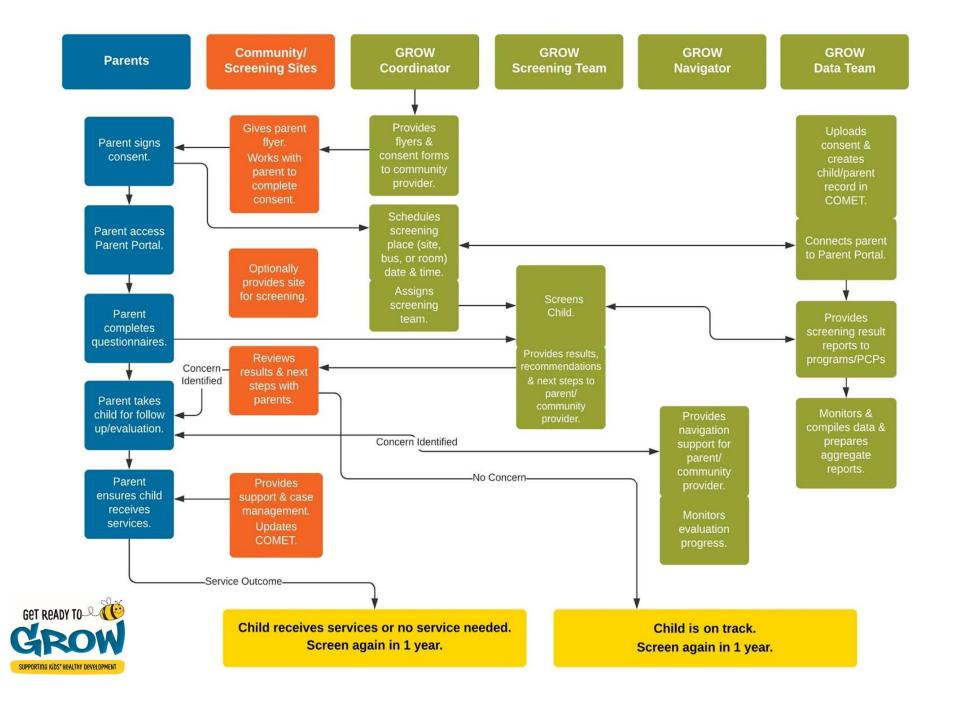
Nombre del niño:		Fecha	
CHEQUEO DEL DESARROLLO	ENCAMINADO	SEGUIMIENTO	REFERIR
visión			
AUDICIÓN			
DENTAL -			
HABLA Y Lenguaje			
MOVIMIENTO.			
ESTATURA Y Peso			
PENSAR Y RAZONAR SOCIAL Y EMOCIONAL	Por favor complete estas evaluaciones en el Portal Familiar. Comáctenos al (585) 295-1008 si aún no está conectado al portal.		
GROW CI	neck proporcio	nado por:	
	Comentarios:		
ara información adicional ac	erca del GROW	Check de su niño	y recursos:
Visite el Portal Familiar Email: support@getreadytogra			





Screening result cards / Spanish and English

Family Portal



POPULATION HEALTH IMPACT Overall Numbers



- Initial focus on 3-year-olds, now 12-60 months
- Current emphasis on children before entering school Wellness & School Readiness
- 2015-2022 screening activity:
 - 7759 children received screening(s)
 - Total of 366,383 screens completed (1-8 screens/child)
 - 4705 children (56%) received 4 or more screens
 - 925 children reimbursed by insurance
 - 48% of screened children (n=3734) referred for at least one service/ assessment based on screening. To date only I out of 8 who are referred have received services. Get Ready to GROW continuing to track and follow up.
 - 2,857children (38%) identified for follow up (no referral, monitoring, later repeat screen)
 - 6119 total referrals for service (children have 1 or multiple indications)






FURTHER QUESTIONS:

www.GetReadyToGROW.org

Kim Avery, MS
Get Ready to GROW
Program Director

A COMMUNITY INITIATIVE MANAGED BY CHILDREN'S INSTITUTE | www.childrensinstitute.net |





Counties of Allegany,
Cattaraugus,
Chautauqua, Erie,
Genesee, Niagara,
Orleans, and
Wyoming



Home to over 100,000 children under the age of 5



Geographically the size of Connecticut and the first Help Me Grow affiliate in NYS



Focusing on relationship building, understanding systems in each county, and connecting with trusted organizations throughout WNY.

We are using a **Targeted Universalism** approach adopted by HMG National which provides a framework to draw actionable methods of ensuring all families of young children have access to early childhood supports to the extent that each family needs despite being affected by racism, poverty, isolation, and other inequities.

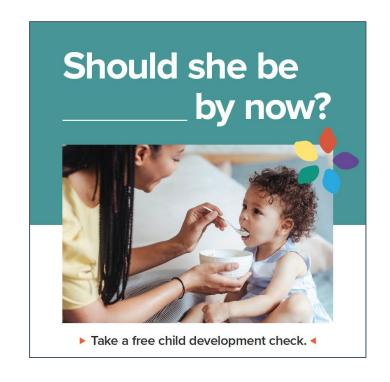


Expanding HMG WNY's reach and impact

Multi-faceted campaign:

- Paper materials
- Swag
- Social Media ads
- **❖** Billboards





Con bé bây giờ đã _____rồi đúng không?



Bạn có thể thắc mắc về sự phát triển của con mình.

Hãy khám sàng lọc phát triển miễn phí để kiểm tra các mốc phát triển của trẻ từ 0-5 tuổi.



Gọi điện hoặc nhắn tin đến (716) 760-GROW hoặc truy cập HolpMoGrowNY ora



Quét để tìm hiểu thêm

Data to inform action and measure progress



HELP ME GROW WNY COMMUNITY DASHBOARD



Total Screenings 37,039 Unique Children Screened

16,941

OVERVIEW

DEMOGRAPHICS

COUNTY DATA

CHILD OPPORTUNITY & SCREENING DATA

THE SCREENINGS

Help Me Grow Western New York (HMGWNY) uses the Ages and Stages Questionnaires, Third Edition (ASQ-3) and the Social-Emotional, Second Edition (ASQ:SE-2) to pinpoint a child's developmental progress and determine if further assessment, specialized intervention, or ongoing monitoring is needed.



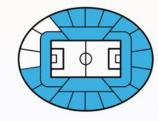
CURIOSITY IS ENCOURAGED

This dashboard is interactive. That means you can click on graphs and maps to highlight data and "drill down" to learn more. Simply click on an open area of any visualization to reset filters. Some visualizations include data from external sources like state and county governments. Information on these sources will be included in case you want to learn more.

HELP ME GROW FOR THE WIN!

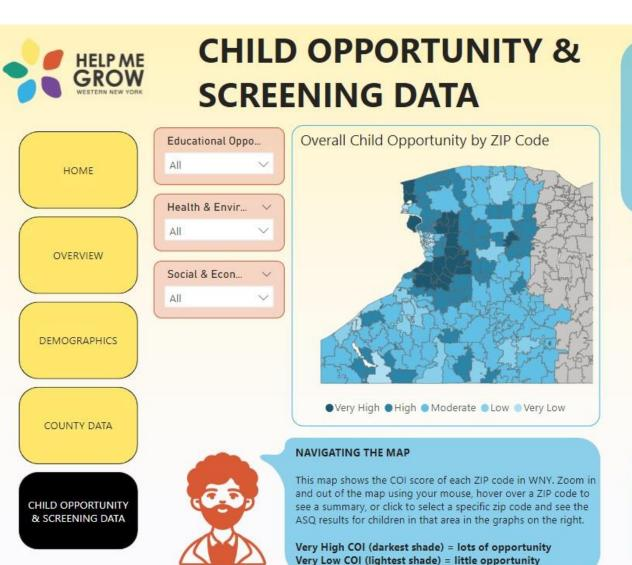
If each child screened by HMGWNY and its partners came to a Sabres game, the KeyBank stadium would nearly be full!

Evidence shows that the earlier development is assessed - the greater the chance a child has to reach their potential!





Data to inform action and measure progress



ABOUT THE SCORE

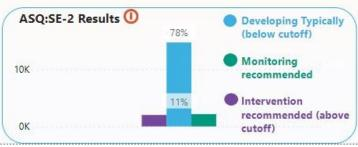
Social

The Child Opportunity Index 2.0 (COI 2.0) is a score that captures 29 different neighborhood resources and conditions that matter for children's healthy development and puts them into one single measure. Examples of included factors are in one of 3 categories:

- Social & Economic Opportunity (Ex. poverty rate)
- Health & Environment Opportunity (Ex. insurance coverage)
- · Education Opportunity (Ex. Pre-K enrollment levels)



Solving



Data to inform action and measure progress



88% of children on track



70% of children on track





helpmegrowwny.org

